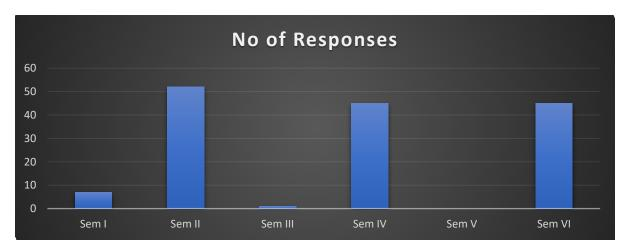
# FEEDBACK ANALYSIS

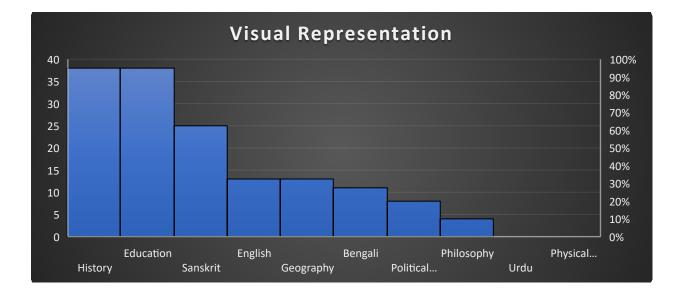
# Analysis of Students' Feedback: 2023-2024

Responses from Semesters	No of Responses
Sem I	7
Sem II	52
Sem III	1
Sem IV	45
Sem V	0
Sem VI	45
Total	150

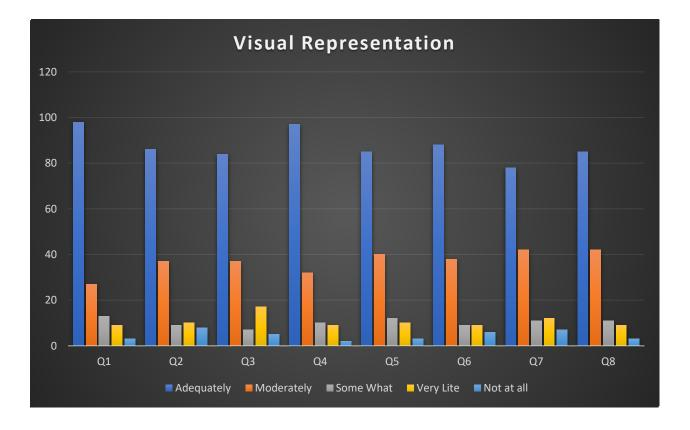


### Department and Program wise percentage of respondent:

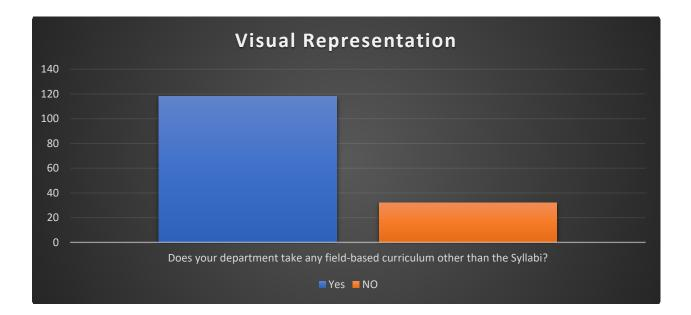
Bengali	English	Geography	Philosophy	History	Sanskrit	Political Science	Education	Urdu	Physical Education	Total
11	13	13	4	38	25	8	38	0	0	150



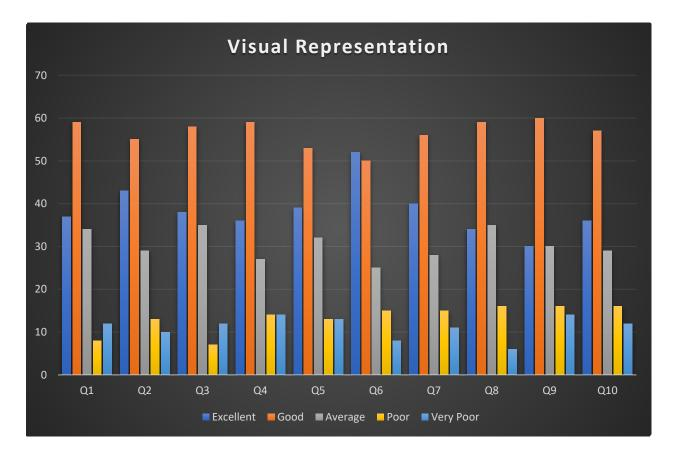
Sl No.	Responses	Adequately	Moderately	Some What	Very Lite	Not at all
	Questions			wnat		
Q1	Do you avail adequate study materials from your teacher/ Department/ College?	98	27	13	9	3
Q2	Is the curriculum made interesting to you through PPT presentations and use of other electronic devices by the teacher?	86	37	9	10	8
Q3	Is the curriculum made interesting to you by making you participate in the class through seminars and presentations?	84	37	7	17	5
Q4	Are the classes conducted regularly in order to cover the syllabus?	97	32	10	9	2
Q5	Are the remedial classes conducted in order to cover the syllabus or to clear the confusion?	85	40	12	10	3
Q6	Are the class test conducted regularly in order to assessment?	88	38	9	9	6
Q7	Are the Quiz coopetition conducted by department or College in regular manner?	78	42	11	12	7
Q8	Are the seminar conducted by department or College in regular manner to enrich your knowledge as well as skill?	85	42	11	9	3



Questions	Yes	NO
Does your department take any field- based curriculum other than the Syllabi?	118	32



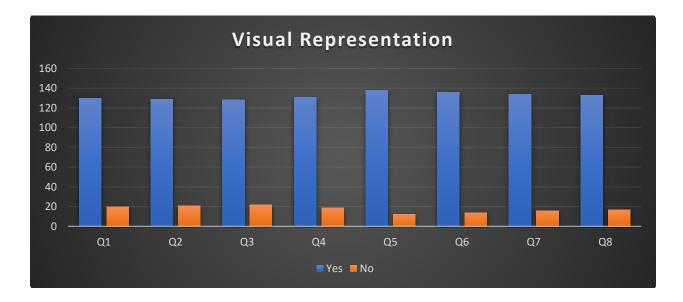
	Responses	Excellent	Good	Average	Poor	Very Poor
Q1	Teacher's ability to bring conceptual clarity and thinking	37	59	34	8	12
Q2	Teacher's ability to provide motivations	43	55	29	13	10
Q3	Teacher's communication skill	38	58	35	7	12
Q4	Teacher's regularity and punctuality	36	59	27	14	14
Q5	Teacher's ability for explaining areas of confusion	39	53	32	13	13
Q6	Teacher's ability to explain theory with real example	52	50	25	15	8
Q7	Give your opinion Teacher's guidance after class hours	40	56	28	15	11
Q8	Give your opinion Completion and coverage of syllabus	34	59	35	16	6
Q9	Teachers' encouragement to participate in extracurricular and co-curricular activities	30	60	30	16	14
Q10	The overall quality of teaching learning process in your college	36	57	29	16	12



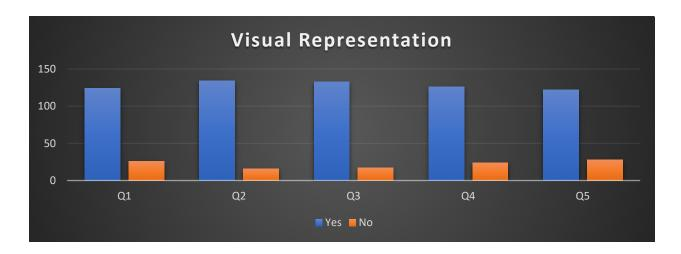
Responses Questions	Regular	Occasionally	Never
How often do you visit library?	49	85	16



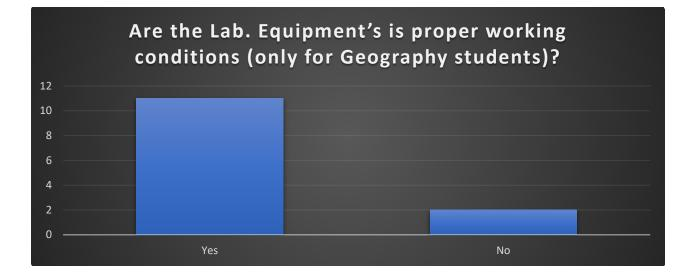
Sl.No.	Questions Related to Library and Administration	Yes	No
Q1	Are the required number of books in your Subject available in the library	130	20
Q2	Are you satisfied with the distribution process of books in the library	129	21
Q3	Are you satisfied with the available Reading space in the library	128	22
Q4	Are the Library Staff co-operative and helpful	131	19
Q5	Is the administrative office helpful in administrative matters	138	12
Q6	Do you receive the Mark sheet/admit/forms from office in time	136	14
Q7	Are the office Staff co-operative and helpful	134	16
Q8	Do you get useful information from the office staff regarding examinations, Results issue (Review, RTI, SCRUTINY etc)	133	17



Sl. No.	Questions	Yes	No
Q1	Are the toilets cleaned properly?	124	26
Q2	Is the Drinking Water Facilities available in your college campus?		16
Q3	Availability of first aid facility in the campus in case of emergency?		17
Q4	Are you satisfied with the common room facility available in your college?	126	24
Q5	Have you received any Scholarship from the college?	122	28



Responses	Yes	No
Questions		
Are the Lab. Equipment's in proper working conditions (only for Geography students)?	11	2



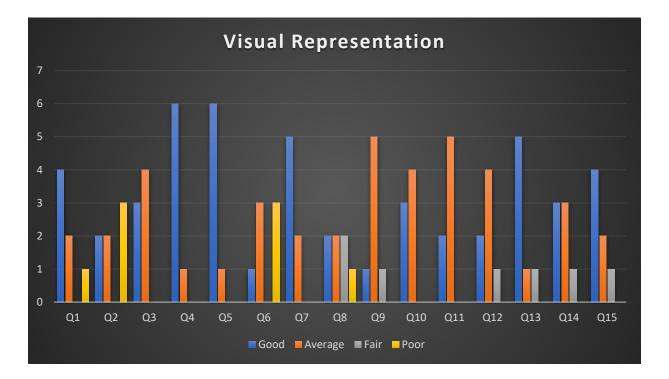
## Analysis of Feedback from Non-Teaching Staff: 2023-2024

#### **Response received from:**

- Permanent staffs: 03
- Contractual staffs: 04

### Facilities and Initiatives to support the staffs:

G	Responses			<b>T</b> . •	D
Sl. no	Questions	Good	Average	Fair	Poor
Q1	Office space and layout	4	2	0	1
Q2	Strength of office staff	2	2	0	3
Q3	Office furniture and fittings	3	4	0	0
Q4	Drinking water	6	1	0	0
Q5	Toilet	6	1	0	0
Q6	Canteen	1	3	0	3
Q7	Internet service	5	2	0	0
Q8	Workload distribution	2	2	2	1
Q9	Recreational activities	1	5	1	0
Q10	Committees/Cells (yearly performance)	3	4	0	0
Q11	Initiative of College administration in Promotion (for permanent posts)/ increment (for contractual posts)	2	5	0	0
Q12	Employees welfare	2	4	1	0
Q13	Cleanliness within the college compound	5	1	1	0
Q14	Initiative of the College in staff training	3	3	1	0
Q15	Security within College compound	4	2	1	0

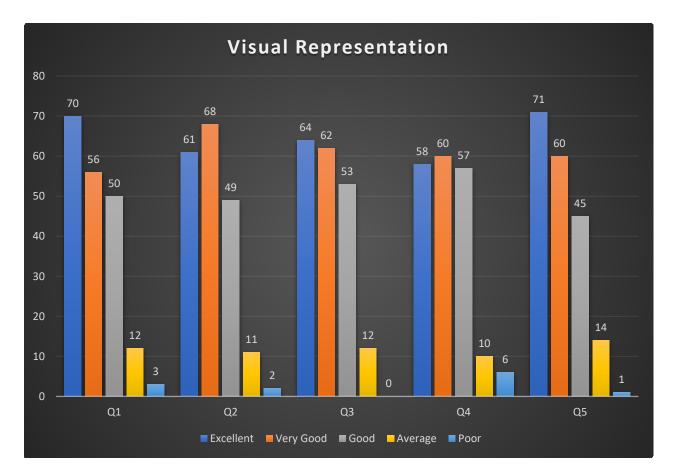


# Analysis of Guardian's Feedback: 2023-24

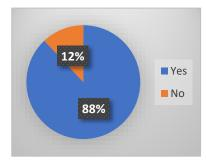
Sl. No	Responses	Excellent	Very Good	Good	Average	Poor
Q1	Do you feel facilities in the college are adequate?	70	56	50	12	3
Q2	Do you think that the college environment is conducive for the overall development of your son/daughter/ward?	61	68	49	11	2
Q3	How is the ambience of the college with respect to the facilities given to your son/daughter/wards?	64	62	53	12	0
Q4	Is your son/daughter/ward given enough exposure as far as career orientation is concerned?	58	60	57	10	6
Q5	Overall Rating of the College	71	60	45	14	1

## Total respondents: 191

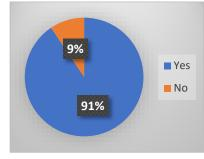
•



<b>Responses</b> Questions	Yes	No
Do you find this institution better than others for your son/daughter/ward?	168	23



Responses Questions	Yes	No
Do you feel that your son/daughter/ward is physically secured in the campus?	173	18



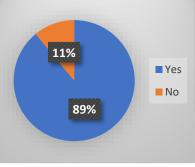
YesNo

<b>Responses</b> Questions	Yes	No	13%
Are you satisfied for cooperation from the administrative staff?	166	25	87%

<b>Responses</b> Questions	Yes	No	15%
Can you make direct communication with teaching staff?	162	29	85%

15%	
	Ves
85%	No

<b>Responses</b> Questions	Yes	No	
Do you participate in the Parent-Teacher Meetings conducted by the College?	170	21	

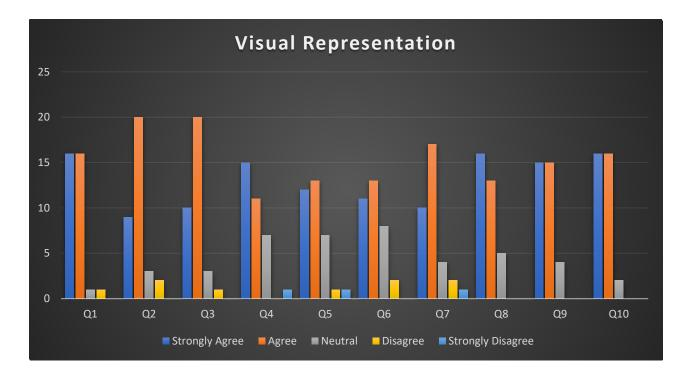


# **Analysis of Feedback from Teaching Faculties: 2023-24**

### Total respondents: 34

### • Opinion of Teaching Faculties on Curriculum:

	Questions Responses	Strongly Agree	Agree	Neutral	Disagree	Strongly Disagree
Q1	Curriculum has been updated in terms of current demand	16	16	1	1	0
Q2	Programme outcomes of the syllabi is well defined	9	20	3	2	0
Q3	Curriculum having good academic flexibility	10	20	3	1	0
Q4	The course content fulfils the need of students	15	11	7	0	1
Q5	Need of review of the syllabus	12	13	7	1	1
Q6	Curriculum enhanced employability	11	13	8	2	0
Q7	Curriculum is applicable or relevant to real-life situation	10	17	4	2	1
Q8	Creates social awareness among the students	16	13	5	0	0
Q9	Curriculum ensures student participation in learning process	15	15	4	0	0
Q10	Curriculum inculcates learning values (in terms of skills, concepts, knowledge, analytic abilities or broadening perspectives)	16	16	2	0	0



#### • Facilities within the Institution:

Sl. No.	Questions Responses	Excellent	Good	Fair	Poor
Q1	Library	12	15	7	0
Q2	Grievance redressal	5	20	6	3
Q3	Institution level support in career advancement	24	8	2	0
Q4	Governance in workload distribution	10	19	3	2
Q5	Institution level initiative in training programmes	18	10	4	2
Q6	Performance of the cells and committees	16	16	2	0
Q7	ICT Facilities	19	12	2	1
Q8	Internet	15	14	4	1
Q9	Drinking water	15	14	4	1
Q10	Toilet	10	14	7	3
Q11	Teachers' common room with adequate facilities	15	13	3	3
Q12	Canteen	2	17	10	5
Q13	Recreational	6	18	6	4
Q14	Cleanliness within college campus	14	15	4	1
Q15	Security within college campus	10	17	4	3
Q16	Employees welfare	11	17	5	1

